

Surname	
Surname	

Forename(s)

Centre Number

Candidate Number

Candidate Signature_____

I declare this is my own work.

Level 3 Certificate/Extended Certificate

APPLIED SCIENCE

Unit 1 Key Concepts in Science Section B – Chemistry ASC1/C

Tuesday 17 January 2023 Morning

At the top of the page, write your surname and forename(s), your centre number, your candidate number and add your signature.



Time allowed: 1 hour 30 minutes. You are advised to spend approximately 30 minutes on this section.

MATERIALS

For this paper you must have:

- a calculator
- the Formulae Sheet (enclosed)
- the Periodic Table (enclosed).

INSTRUCTIONS

- Use black ink or black ball-point pen.
- Answer ALL questions in each section.
- You must answer the questions in the spaces provided. Do not write on blank pages.
- If you need extra space for your answer(s), use the lined pages at the end of this book. Write the question number against your answer(s).



 Do all rough work in this book. Cross through any work you do not want to be marked.

INFORMATION

- You will be provided with a copy of the Formulae Sheet and the Periodic Table.
- There are three sections in this paper: SECTION A – Biology SECTION B – Chemistry SECTION C – Physics.
- The marks for questions are shown in brackets.
- The maximum mark for this paper is 60 and the maximum mark for this section is 20.

ADVICE

Read each question carefully.

DO NOT TURN OVER UNTIL TOLD TO DO SO



SECTION B - CHEMISTRY

Answer ALL the questions in this section.

0 1

Across the Periodic Table, the properties of the elements change from metallic to non-metallic.

0 1.1

What is the name given to the elements in Group 0 (18)? [1 mark]



01.2
Group 0 (18) elements are very unreactive.
Explain why.
You should refer to electrons in your answer. [2 marks]



0 1.3

Explain why the ionisation energies of Group 0 (18) elements decrease as atomic number increases. [2 marks]				



0 1 . 4

Calculate the number of moles of neon in 0.250 m³ of the gas at 110 kPa and 800 K.

The gas constant, $R = 8.31 \text{ JK}^{-1} \text{ mol}^{-1}$

Use the Formulae Sheet.

Give your answer to 3 significant figures. [4 marks]

Number of moles of neon = _____



0 2

When magnesium carbonate (MgCO₃) is heated strongly it produces magnesium oxide and carbon dioxide.

02.1

What is the name given to this type of reaction? [1 mark]


02.2

Write the balanced symbol equation for this reaction. [1 mark]



BLANK PAGE





02.3

On the opposite page, draw the energy profile on FIGURE 1 for this endothermic reaction.

You should label the reactants and the products on your profile. [3 marks]

0 2. 4

On the opposite page, draw an arrow to show the activation energy on your energy profile in FIGURE 1. [1 mark]



Reaction pathway

02.5

Alloys of magnesium are useful because they have a low density.

On the opposite page, draw and label a diagram to show the arrangement of particles in an alloy that contains 90% magnesium and 10% aluminium.

[2 marks]





0 3

FIGURE 2, on the opposite page, shows titration curves for combinations of different acids and bases.

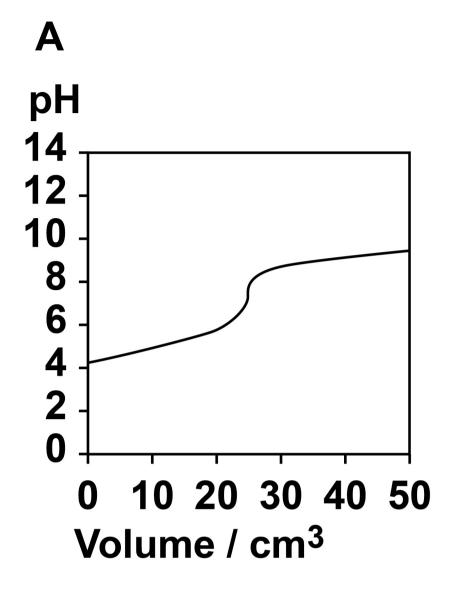
All solutions have the same concentration.

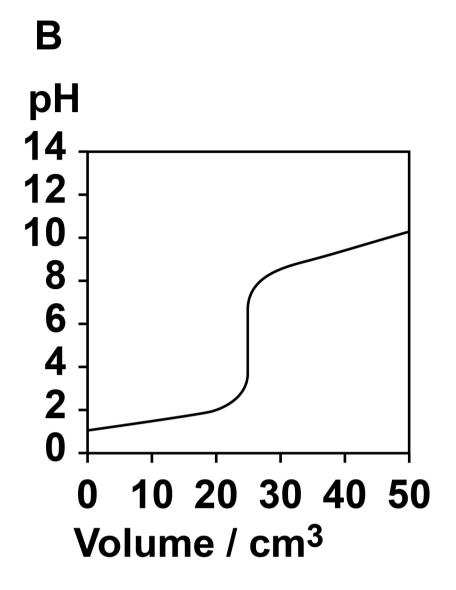
03.1

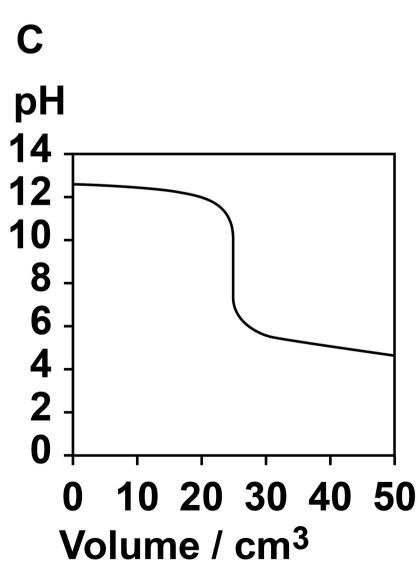
Which titration curve shows a weak base being added to a strong acid? [1 mark]



FIGURE 2







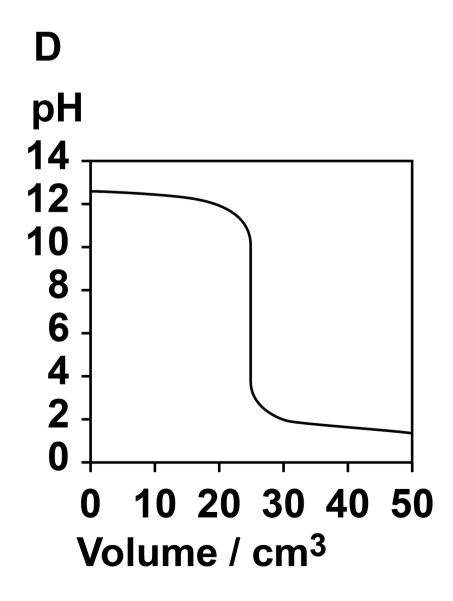




TABLE 1 shows some acid-base indicators and the pH ranges of their colour change.

TABLE 1

INDICATOR	pH range		
Bromophenol blue	3.0-4.6		
Methyl orange	3.1-4.4		
Bromothymol blue	6.0-7.6		
Thymolphthalein	9.3-10.5		



03.2

Suggest which ONE indicator from TABLE 1 could be used in the titration that produces curve C, on page 15.

Explain your choice. [2 marks]

Indicator				
Explanation				

END OF QUESTIONS





Additional page, if required. Write the question numbers in the left-hand margin.



Additional page, if required. Write the question numbers in the left-hand margin.



BLANK PAGE

For Examiner's Use			
Question Mark			
1			
2			
3			
TOTAL			

Copyright information

For confidentiality purposes, all acknowledgements of third-party copyright material are published in a separate booklet. This booklet is published after each live examination series and is available for free download from www.aqa.org.uk.

Permission to reproduce all copyright material has been applied for. In some cases, efforts to contact copyright-holders may have been unsuccessful and AQA will be happy to rectify any omissions of acknowledgements. If you have any queries please contact the Copyright Team.

Copyright © 2023 AQA and its licensors. All rights reserved.

WP/M/NC/Jan23/ASC1/C/E3



